

# Fund Fact Sheet | 30 April 2024

# **REKSA DANA INDEKS BNI AM INDEKS IDX GROWTH30 KELAS I1**

#### Index Fund

**Effective Date** Effective Letter Launch Date Type NAV/Unit Total NAV Total NAV (All Classes) Currency **Minimum Investment Total Units Offered NAV Calculation** Subscription Fees **Redemption Fees Switching Fees** 

No. S-1279/PM.21/2021 03-Dec-21 Index Fund 1.159.69 46 062 913 580 49,381,080,408 Rupiah Rp1.000.000 5,000,000,000 Daily Max. 2% Max. 2% Max. 2% Max. 1.50% p.a. Max. 0.25% p.a. IDN000471901 Can be accessed from

https://akses.ksei.co.id

High

27-Oct-21

# **BNI Asset Management Profile**

PT BNI Asset Management is one of the largest asset management companies in Indonesia with experience over 20 years since its establishment as the asset management division of PT BNI Securities in 12 April 1995. The company spun off from PT BNI Securities in 2011, and had earned its license as Investment Manager from Bapepam-LK (No. KEP-05/BL/MI/2011, dated 7 July 2011). Currently, the company is managing 80 (eighty) mutual fund products.

# **Investment Objectives**

Get an added investment value that is equivalent to the stock price performance of the IDX Growth 30 index

#### **Investment Policy**

Minimum 80% on equity instruments.

Maximum 20% on cash and/or domestic money market instruments

#### Main Risks

ISIN Code

- · Changing economic and political condition risks
- Default risks

**Management Fees** 

**Custodian Fees** 

- Liquidity risks
- Volatility risks
- Full closures risks

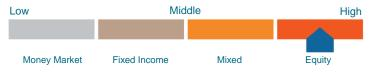
**Mutual Fund Ownership** 

Currrency risks

#### Risk Profile

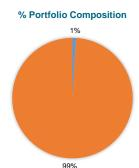
- Risk level

**Risk Classification** 



# Top 10 Underlying **Securities**

EQUITY	BMRI (16.81%)
EQUITY	BBCA (15.77%)
EQUITY	BBRI (13.67%)
EQUITY	TLKM (12.17%)
EQUITY	BBNI (8.68%)
EQUITY	AMRT (6.21%)
EQUITY	KLBF (3.15%)
EQUITY	INDF (3.06%)
EQUITY	ICBP (2.85%)
EQUITY	ISAT (1.63%)



■Cash & TD ■Equity

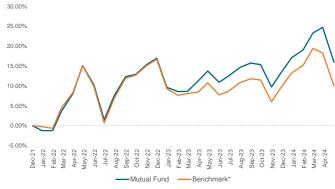
### **Custodian Profile**

Standard Chartered Bank (Jakarta Branch) has been approved as custodian based on the Decree of the Chairman of the Capital Market Supervisory Agency Number Kep-35/PM.WK/1991 since June 26th, 1991, and is therefore registered and supervised by The Financial Services Authority (OJK).

# Monthly Fund Performance in The Last 5 Years



# **Fund Performance vs Benchmark** (Cumulative)



### **Mutual Fund Performance**

Performance	YTD	1 Mo	3 Mo	6 Mo	1 Yr	3 Yr	5 Yr	Since Inception
Mutual Fund	-0.97%	-7.01%	-2.56%	5.69%	1.97%			15.97%
Benchmark*	-2.86%	-6.95%	-4.44%	3.77%	-0.65%			10.03%

	Month	Return
Best month	Feb-24	3.62%
Worst month	Apr-24	-7.01%

In accordance with OJK regulations, proof of confirmation of purchase, transfer, redemption transactions is valid proof of Unit Penyertaan ownership, which is issued by the Custodian Bank which can be viewed via the

Disclaimer:
INVESTMENT THROUGH MUTUAL FUNDS CONTAINS RISK. BEFORE DECIDING TO INVEST, PROSPECTIVE INVESTORS MUST READ AND UNDERSTAND THE PROSPECTUS. PAST PERFORMANCE DOES NOT GUARANTEE/REFLECT PERFORMANCE INDICATIONS IN THE TIME TO COME. OTORITAS JASA KEUANGAN DOES NOT GIVE A STATEMENT TO APPROVE OR NOT APPROVE THIS FUND; SPROSPECTUS. EVERY STATEMENT THAT CONTRADICT THE PREVIOUS STATEMENTS IS A LAW VIOLATION. Mutual Funds are not proceeding in the scope of the object of the deposit insurance program by Lembaga Penjamin Simpanan. Mutual funds are Capital Market products and not products issued by Sales/Banking Agents. An Investment Fund Selling Agent is not responsible for the demands and risks of managing the portfolio of mutual funds carried out by the Investment Manager. This product information summary does not replace the Mutual Fund Prospectus and is prepared by PT BNI Asset Management only for information needs and does not constitute a form of offer to buy or demand to sell. All information contained in this document is presented correctly. If necessary, investors are advised to seek professional opinion before making an investment decision. Past performance is not necessarily a guide to future performance, nor is it an estimate made to provide an indication of future performance or trends. PT BNI Asset Management as the Investment Manager is licensed and supervised by the OJK.

PT BNI ASSET MANAGEMENT

Centennial Tower, 19th Floor Jln. Gatot Subroto Kav 24 & 25 Jakarta 12930 T. +62-21 2996 9646 (Hotline) / F. +62-21 2996 9647 E. customerservices@bni-am.co.id





PT BNI Asset Management is licensed and supervised by Otoritas Jasa Keuangan



