

# Fund Fact Sheet | 30 April 2024 **BNI-AM INDEKS IDX30**

#### Index Fund

Effective Date Effective Letter Launch Date Type

NAV/Unit Total NAV

Total NAV (All Classes)

Currency

Minimum Investment **Total Units Offered NAV Calculation** 

Subscription Fees Redemption Fees

Switching Fees

Management Fees

Custodian Fees ISIN Code

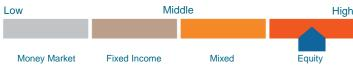
**Mutual Fund Ownership** 

#### Main Risks

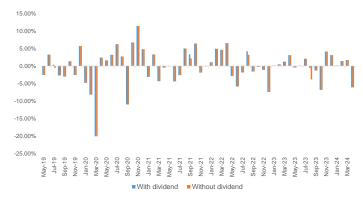
- Changing economic and political condition risks
- Default risks
- Liquidity risks
- Volatility risks
- Full closures risks
- · Currrency risks

# Risk Profile

- Risk level **Risk Classification** 



#### Monthly Fund Performance in The Last 5 Years



#### **Mutual Fund Performance**

Date: 30-Apr-24								
YTD	1 Mo	3 Mo	6 Mo	1 Yr	3 Yr	5 Yr	Since Inception	
-3.03%	-6.08%	-3.18%	4.09%	-6.29%	0.60%	-14.23%	-17.56%	
-3.03%	-6.08%	-3.18%	4.09%	-3.11%	6.22%	-8.59%	-12.14%	
-4.96%	-6.09%	-4.86%	2.49%	-6.06%	-1.02%	-16.16%	-19.97%	
	-3.03% -3.03%	-3.03% -6.08% -3.03% -6.08%	-3.03% -6.08% -3.18% -3.03% -6.08% -3.18%	-3.03% -6.08% -3.18% 4.09% -3.03% -6.08% -3.18% 4.09%	-3.03% -6.08% -3.18% 4.09% -6.29%   -3.03% -6.08% -3.18% 4.09% -3.11%	-3.03%     -6.08%     -3.18%     4.09%     -6.29%     0.60%       -3.03%     -6.08%     -3.18%     4.09%     -3.11%     6.22%	-3.03%     -6.08%     -3.18%     4.09%     -6.29%     0.60%     -14.23%       -3.03%     -6.08%     -3.18%     4.09%     -3.11%     6.22%     -8.59%	

	Month	Without dividend	With dividend
Best month	Nov-23	4.12%	4.12%
Worst month	Oct-23	-6.82%	-6.82%

## **BNI Asset Management Profile**

PT BNI Asset Management is one of the largest asset management companies in Indonesia with experience over 20 years since its establishment as the asset management division of PT BNI Securities in 12 April 1995. The company spun off from PT BNI Securities in 2011, and had earned its license as Investment Manager from Bapepam-LK (No. KEP-05/BL/MI/2011, dated 7 July 2011). Currently, the company is managing 80 (eighty) mutual fund products

#### **Investment Objectives**

22-Dec-17

28-Dec-17

Index Fund

824.38

Rupiah Rp10,000

Daily

Max. 2%

Max. 2%

Max. 2%

High

Max. 1.50% p.a. Max. 0.25% p.a.

IDN000320900

Can be accessed from https://akses.ksei.co.id

S-1021/PM.21/2017

1,434,311,102,996

1,434,311,102,996

5,000,000,000

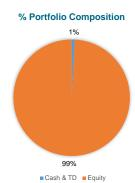
Get an added investment value that is equivalent to the performance of the IDX30 Index stock.

#### **Investment Policy**

Minimum 80% of Net Asset Value on domestic equity instruments Maximum 20% on cash and/or domestic money market instruments

## **Top 10 Underlying Securities**

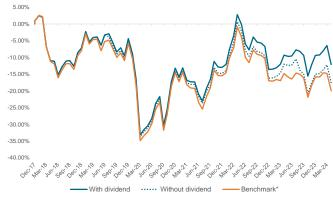
EQUITY	BBCA (15.49%)
EQUITY	BMRI (15.16%)
EQUITY	BBRI (13.77%)
EQUITY	TLKM (9.94%)
EQUITY	ASII (6.23%)
EQUITY	BBNI (5.12%)
EQUITY	GOTO (3.69%)
EQUITY	AMRT (3.66%)
EQUITY	UNTR (2.32%)
EQUITY	ADRO (2.29%)



#### **Custodian Profile**

Standard Chartered Bank (Jakarta Branch) has been approved as custodian based on the Decree of the Chairman of the Capital Market Supervisory Agency Number Kep-35/PM.WK/1991 since June 26th, 1991, and is therefore registered and supervised by The Financial Services Authority (OJK)

## **Fund Performance vs Benchmark** (Cumulative)



\*Benchmark: IDX-30 In accordance with OJK regulations, proof of confirmation of purchase, transfer, redemption transactions is valid proof of Unit Penyertaan ownership, which is issued by the Custodian Bank which can be viewed via the

DISCIAIMENT THROUGH MUTUAL FUNDS CONTAINS RISK. BEFORE DECIDING TO INVEST, PROSPECTIVE INVESTORS MUST READ AND UNDERSTAND THE PROSPECTUS. PAST PERFORMANCE DOES NOT GUARANTEE/REFLECT PERFORMANCE INDICATIONS IN THE TIME TO COME. OTORITAS JASA KEUANGAN DOES NOT GIVE A STATEMENT TO APPROVE OR NOT APPROVE THIS FUND, AND DOES NOT GIVE A STATEMENT ABOUT THE TRUTH OR ADEQUACY OF THIS FUND'S PROSPECTUS. EVERY STATEMENT THAT CONTRADICT THE PREVIOUS STATEMENTS IS A LAW VIOLATION. Mutual Funds are not part of third party deposits on Banks and are not included in the scope of the object of the deposit insurance program by Lembaga Penjamin Simpanan. Mutual funds are Capital Market products and not products issued by Sales/Banking Agents. An Investment Fund Selling Agent is not responsible for the demands and risks of managing the portfolio of mutual funds carried out by the Investment Manager. This product information summary does not replace the Mutual Fund Prospectus and is prepared by PT BNI Asset Management only for information needs and does not constitute a form of offer to buy or demand to sell. All information contained in this document is presented correctly. If necessary, investors are advised to seek professional opinion before making an investment decision. Past performance is not necessarily a guide to future performance, nor is it an estimate made to provide an indication of future performance or trends. PT BNI Asset Management as the Investment Manager is licensed and supervised by the OJK.

PT BNI ASSET MANAGEMENT

Centennial Tower, 19th Floor Jln. Gatot Subroto Kav 24 & 25 Jakarta 12930 T. +62-21 2996 9646 (Hotline) / F. +62-21 2996 9647 E. customerservices@bni-am.co.id



For more information visit www.bni-am.co.id





